



Product Usage Guide

Professional



BB024-50



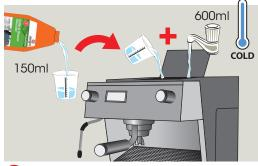
Descaling Coffee **Machines**



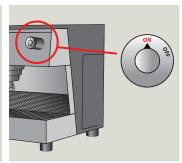
Use appropriate PPE as indicated in the Safety Data Sheet.



Place Safety Signs.



Pour 150ml descaler into reservoir of machine. Add 600ml cold water.



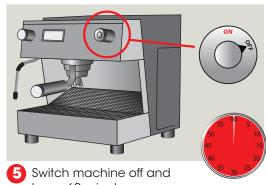
Switch machine on for 1 minute.

Health & Safety

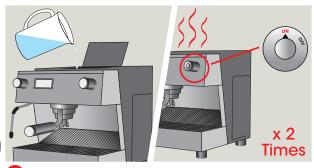
Please refer to relevant **COSHH Safety Data Sheet**











Boil through remainder of descaler solution. Then boil through twice with clean water.



Remove Safety Signs.



Refer to your specific equipment user manual before use.





Product Usage Guide

Professional



BB024-50



Descaling Kettles



Use appropriate PPE as indicated in the Safety Data Sheet and place Safety Signs.



Fill kettle two thirds with warm water.



Add 150ml of descaler to kettle.



Leave for 4 hours or until fizzing stops.

Health & Safety

Please refer to relevant **COSHH Safety Data Sheet**







6 Empty kettle and rinse.



Refill kettle with cold water.



7 Boil the kettle.



Empty kettle and rinse.



Remove Safety Signs.



Refer to your specific equipment user manual before use.





Product Usage Guide

Professional



BB024-50



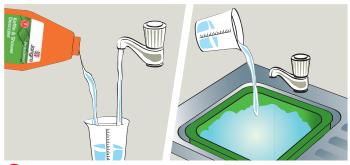
Descaling Shower Heads



 Use appropriate PPE as indicated in the Safety Data Sheet.



Place Safety Signs.



3 Dilute 50ml descaler to 300ml water into a container.

Health & Safety

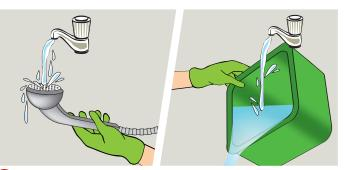
Please refer to relevant **COSHH Safety Data Sheet**







4 Immerse shower head in solution until scale is removed.



Rinse shower head and container with clean water.



Remove Safety Signs.

www.jangro.net Scan for further product details





Product Usage Guide

Professional



BB024-50



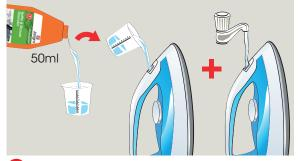




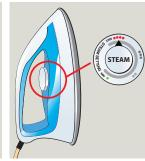
Use appropriate PPE as indicated in the Safety Data Sheet and place Safety Signs.



Unplug iron and allow to cool.



Pour 50ml descaler to iron reservoir and top up with water. Iron to be cool.



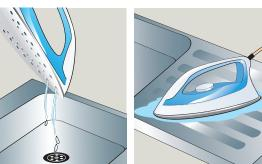
Set control on iron to 'steam' position.

Health & Safety

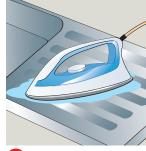
Please refer to relevant **COSHH Safety Data Sheet**



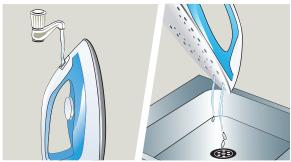




Gently shake iron over sink until solution starts to drain through steam holes.



6 Allow to drain for 30 minutes.



Rinse thoroughly with water and dry.



Once dry remove safety signs.



Refer to your specific equipment user manual before use.